Storytelling the Opioid Epidemic: Using Media for Impact

2018 NPN Conference | Boston, MA

Maureen "Mo" De Nieva-Marsh, BA RxSafe Marin, Senior Program Coordinator







Are You Ready?
RxSafe Marin 101
Talk Data to Me
Six Degrees of Separation: Media Edition
Storytelling the Epidemic
Stay Connected!







Prescription for Today

Courage Creativity Hope Sense of Humor Bring your Superpower









Are You Ready?







"We don't have a choice on whether we **DO** social media, the question is how well we D0 it."

- Erik Qualman

Are You Ready?
RxSafe Marin 101







County Health Rankings Comparison to Other Counties

Marin County ranked in the top 5% in:

- Premature death rate
- Adults self reported health
- -Mentally unhealthy days
- Adult obesity
- Teen birth rate
- Uninsured adults
- Primary care physicians per capita
- High school graduation
- Unemployment
- Children in poverty
- Physical activity
- Violent crime rate

High food environment index

- -Low rate of preventable hospital stays
- -Low violent crime rate

Ranked in the top 25% in:

- -Low number of physically unhealthy days
- Adults without social/emotional support
- Low percent driving alone to work

Ranked in the top 10% in:

- -Low percent of adults reporting fair or poor health
- -Low average number of mentally unhealthy days
- -High access to exercise opportunities
- -High dentists per capita
- -High mental health providers per capita
- -High percent with some college

Ranked in the top 15% in:

- -Low percent of adults who smoke
- Low percent of children in single-parent households
- Low average daily air pollution



Marin County ranked in the bottom 50% in:

- ¹Excessive Drinking

-1DUI rates

-2Drug poisoning mortality rate



¹ Data collected from Behavioral Risk Factor Surveillance System 2006-2013.

² Drug poisoning deaths was an additional measure and did not contribute to the overall county health rankings.

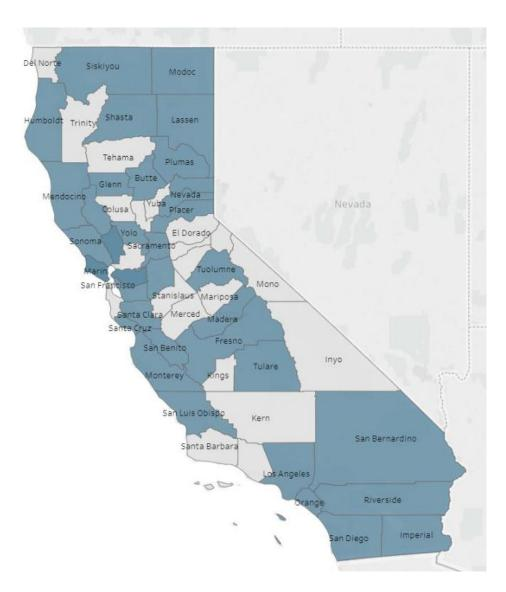




Backbone Support: HHS

California Opioid Safety Network

Local leaders coming together to fight the epidemic, connected across state




Leaders: medical societies, county leaders, public health, hospitals

Participants: medical providers, pharmacists, law enforcement, consumers and families, addiction treatment, health plans, and others.

Priorities:

- Opioid over-prescribing
- Access to addiction treatment
- Naloxone and harm reduction





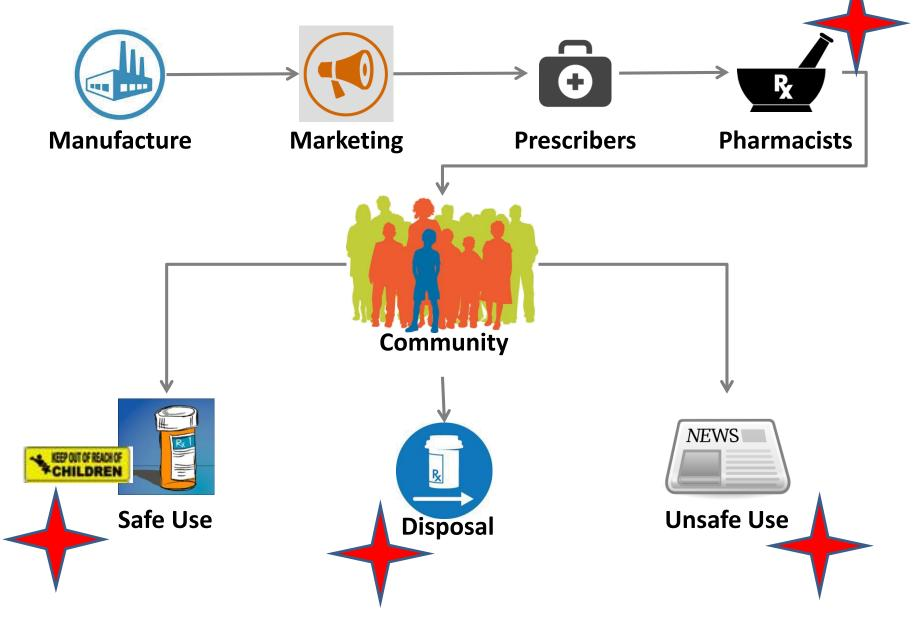
Are You Ready?
RxSafe Marin 101
Talk Data to Me







The Life of a Pill: Pharmacists Role





Marin County RxSafe: Prescription Drug Knowledge, Attitudes and Beliefs Survey

February 2016

Marin prescribers and community members want alternatives to opioid therapy for pain.



60% of Marin residents surveyed were interested in learning about alternatives to opioid therapy for pain.



80% of Marin prescribers wanted resources for non-opioid pain management.



CONSIDER YOUR OPTIONS

when addressing pain

Myths vs. Facts



Opioids are the best solution for dealing with chronic pain.

FACT:

Exercise, sleep, and applying heat are all proven to manage chronic pain.

MYTH:

Opioid therapy for chronic pain is supported by strong evidence.

FACT:

There is no quality evidence that opioids are effective for managing chronic pain.

Be in control of your body, emotions, and health

Make informed choices for better quality of life



CONOZCA LOS RIESGOS

Los medicamentos recetados presentan riesgos significativos a su salud además de la adicción





KNOW THE RISKS

Security problems

Strategic Goal: Data Action Team

Goal:

 Marin County will have county-wide relevant data on prescription drug misuse and abuse

Actions:

- Develop a report card with 5-10 key data elements to track prospectively
- Engage community in selection of indicators of greatest relevance and disseminate through CBP Action Team

Draft Report Card

Updated: 12/17/2014

RxSafe Marin Report Card Draft

Prescription drug abuse has been named a national epidemic by the Centers for Disease Control and Prevention and the World Health Organization. Marin Country's community has been deeply affected and lives have been lost unnecessarily. RxSafe Marin is a communitywide initiative designed to address the problem. Dedicated partners from public health, treatment and prevention ductation, law enforcement and community advocacy groups are working together to address the

In order to describe prescription drug misuse and abuse in Marin County, we first identified and explored available data sources. Many of the information systems illustrate consequences of drug abuse such as hospital, drug treatment, and criminal justice data. Others, like controlled substance prescriptions and take-back data, show other aspects of the issue. A goal of the RxSafe Marin Report Card is to make findings from existing sources accessible to a wider audience. The data presented in the report card have been obtained from multiple sources, many not designed for epidemiological analysis. Therefore, observed variations may be due to institutional factors (e.g., changes in reporting or administration). Alternative explanations should be considered in the interpretation of the report card data.

The RxSafe Marin Report Card shows the scale of prescription drug misuse and abuse in Marin County by looking at multiple factors over the last five years. This report card gives us is an initial bench mark to track progress over time as efforts to reduce prescription drug abuse strengthen. Readers are advised not to consider a single data point alone but rather encouraged to look at all of the information as a reflection of this important issue in our community.

	Data Indicators	2009	2010	2011	2012	2013
1	Drug poisoning deaths	9 32	15 35	13 21	27 37	27 39
2	Non-fatal opioid-related emergency department visits	300	295	344	471	352
3	Student self-report Rx painkiller misuse		17% (N=1,631)			16% (N=1,734)
4	Number of controlled substance prescriptions		396,518	403,561	416,777	412,356
5	Median number of pills per narcotic prescription		50	45	50	56
6	Number of Practitioners and Pharmacists Registered with Controlled Substance Utilization Review and Evaluation System/ (CURES), California Prescription Drug Monitoring Program (PDMP) • Practitioners • Pharmacists		54 4	95 9	121 11	149 42
7	Pounds of safely disposed medications Via take back events Via EHS collection sites	2,941	4,638	390 4,555	634 5,202	1,085 6,433
8	Drug Possession Charges and Cases Number of Charges Filed Number of Cases	329 260	408 366	539 444	544 485	745 653

Page 1 of 2

Updated: 12/17/2014

Data Indicators		2009	2010	2011	2012	2013
9	Naloxone doses administered by Emergency Medical Services	205	186	198	171	131
10	Adult treatment and detox admissions (fiscal year, 2009 represents July 2008 - June 2009, etc.) Total adult treatment admissions % of clients reporting opiate use (including heroin) at time of admission	2,026 28.9%	1,901 29.4%	1,395 32.1%	1,395 32.1%	1,800 28.2%

Report Card Indicator Sources

- 1. Unintentional drug poisoning deaths. Source: California Department of Public Health (CDPH) Vital Statistics
- Non-fatal opioid-related emergency department visits. Source: Office of Statewide Health Planning & Development (OSHPD), Emergency Department Data, prepared by Galifornia Department of Public Health, Safe and Active Communities Branch
- 3. 11th grade student self-report Rx painkiller non-medical use. Source: California Healthy Kids Survey (CHKS)
- Number of controlled substance prescriptions. Source: Controlled Substance Utilization Review and Evaluation System (CURES), California Prescription Drug Monitoring Program (PDMP)
- Median number of pills per narcotic prescription. Source: Controlled Substance Utilization Review and Evaluation System (CURES), California Prescription Drug Monitoring Program (PDMP)
- Number of prescribers registered with CURES. Source: Controlled Substance Utilization Review and Evaluation System (CURES), California Prescription Drug Monitoring Program (PDMP)
- 7. Pounds of safely disposed medication. Source: County of Marin Environmental Health Services (EHS), Drug Enforcement Administration (DEA)
- 8. Number of drug-related possession charges filed in court against a defendant. Number of cases with drug related charges. Source: County of Marin District Attorney (DA)
- 9. Naloxone administrations by Emergency Medical Services. Source: Marin County Emergency Medical Services
- 10. Total adult drug and alcohol treatment and detox admissions and percent of clients reporting opiate use at the time of admission. Source: CalOMS Treatment (CalOMS Tx): California's data collection and reporting system for alcohol and other drug treatment services.



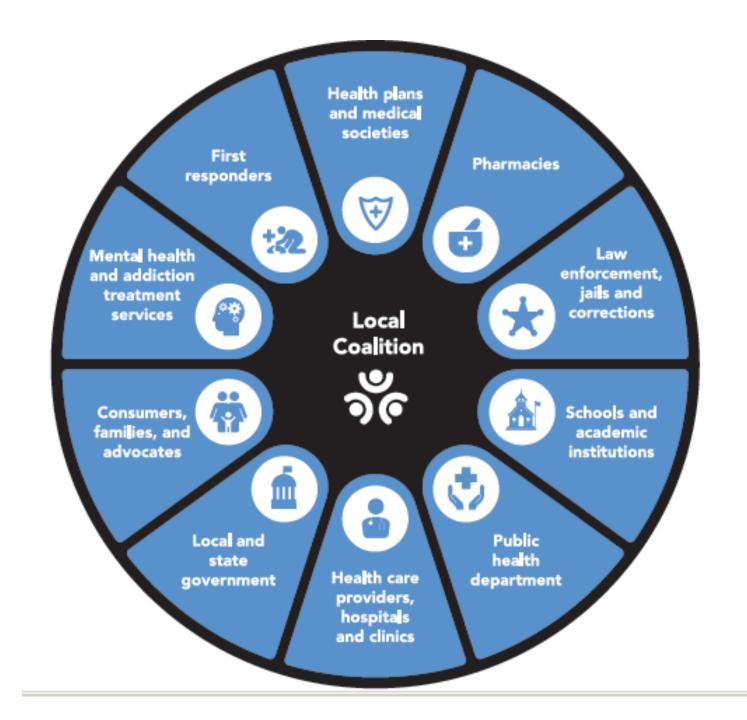


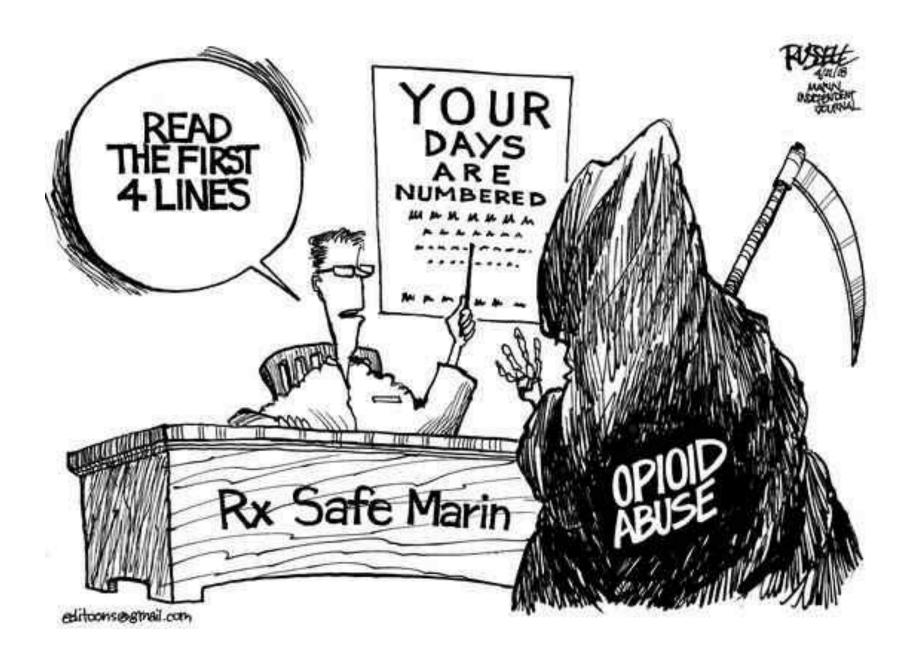
Are You Ready?
RxSafe Marin 101
Talk Data to Me
Six Degrees of Separation: Media Edition













New data indicate progress in campaign to prevent opioid deaths in Marin



Marin Voice: Abuse of prescription drugs is a Marin problem

Marin cracks down on teen drug, drinking parties

By Nels Johnson, Marin Independent Journal

POSTED: 02/09/16, 5:40 PM PST UPDATED: ON 02/09/2016

PHOTOGRAPH BY JEFF SINER/CHARLOTTE officials have been trying to curtail prescript

By Richard Halstead, Marin Independ

New data indicate efforts in Marin to red or opioids, may be having some effect.

RESEARCH & DEVELOPMENT

COMMENTS (4)

ARTICLE

By ED SILVERMAN

Yet another California county plans to ask the pharmaceutical industry to fund a drug take-back program. Yesterday, the Marin County Board of Supervisors edged closer to approving an ordinance that would expand an existing program and require drug makers to underwrite the cost. If the board finalizes the ordinance next month, Marin would become the fifth California county to take

The move comes two months after the U.S. Supreme Court denied an industry

POSTED: 03/08/16, 5:52 PM PST

A county "social host" ordinance designed to crack down on teen drinking parties was expanded to target has been deeply affected. use or possession of pills, pot and other controlled substances

The Board of Supervisors enthusiastically approved the move Tuesday, imposing fines on parents of teens who hold parties at home involving drinking or drugs.

Under the new program, the parents of any juvenile hosting a party at home could be fined if youths were found under the influence of or in possession of liquor, marijuana, prescription pills and similar

Toughening the social host law was backed by a parade of residents, health providers and youth advocates, many worried about an epidemic of teen deaths across the nation due to overdoses of narcotic painkillers.

LIPDATED: ON 01/11/2016 7 COMMENTS

ournal headlines featured a Marin County physician who was charged with ption drugs. This event must be viewed in the context of the public health crisis O COMMENTS rescription drug abuse as a community.

control and Prevention has identified prescription drug abuse as a national

cidental fatal drug overdoses in Marin - one every two weeks. This is more motor vehicle accident fatalities.

re are many more whose lives, and those of their loved ones, are damaged by 1. In Marin County, admissions to treatment centers for addiction to nedicines like Norco, Oxycodone and morphine - have increased dramatically ave emergency department visits for near-fatal overdoses.



RxSafe Marin at Marin County Board of Supervisors. Published by Anna Lebedeff (?) - February 9 at 3:40pm - @

"We deserve an opportunity to learn from our mistakes, to receive support from our peers and adults, and to contribute as leaders in this community, to making it safer and healthier for all of us." Ruby Rave Clarke, an 8th grader from West Marin, and Co-Chair of the Marin County Youth Commission, and member of Communities Mobilizing for Change on Alcohol (CMCA), addresses the Board of Supervisors during a merit hearing in which the Board unanimously adopted amendments to the county's Social Host Ordinance. Watch the videos! https://youtu.be/gvk1PDaYYNI #RxAbuseAware #SocialHostOrdinance







PRICING & PATIENT ACCESS

Another California County Wants Pharma to Pay for Drug Take-Backs

ALAMEDA COUNTY DRUG ABUSE INTERSTATE COMMERCE PHRMA SCOTUS

request to review a lawsuit filed over a drug take-back program in Alameda County California. Drug makers and biotechs had been fighting a three-year-old ordinance.

CLINICAL TRIALS

















Marin County Government
October 21, 2015 at 4:43 PM · 🚱

••

1 \$ 39% ■

After hearing about several Marin teens who recently were hospitalized following overdoses of cough syrup, our Public Health Officer said it's not just prescription drugs or illegal narcotics that present constant health risks to the community.

#RxSafeMarin #PrescriptionDrugs #DrugUse #MarinCounty

http://www.marincounty.org/main/county-press-releases/press-releases/2015/hhs-rxsafe-102115



Write a comment...















Prescription Drug Overdoses Spur New Guidelines for Marin County Doctors

By Jodi Hernandez





Marin County's public health officer has sent out an advisory to every doctor in the county with new guidelines for prescribing narcotics after many people have died from prescription drug overdoses. Jodi Hernandez reports. (Published Tuesday, Oct. 20, 2015)







Five Students in Marin County Hospitalized After Cough Syrup Overdose: School Officials

By Jodi Hernandez and Stephanie Chuang





Are You Ready?
RxSafe Marin 101
Talk Data to Me
Six Degrees of Separation: Media Edition
Storytelling the Epidemic







Storytelling The Epidemic

Tell the audience about the opioid epidemic through a story, ideally a person.

Be relatable.
Deliver stories via alternative platforms.

Video! Video! Video!

Use your

smartphone.

Use live video

options.


Storytelling Through Video

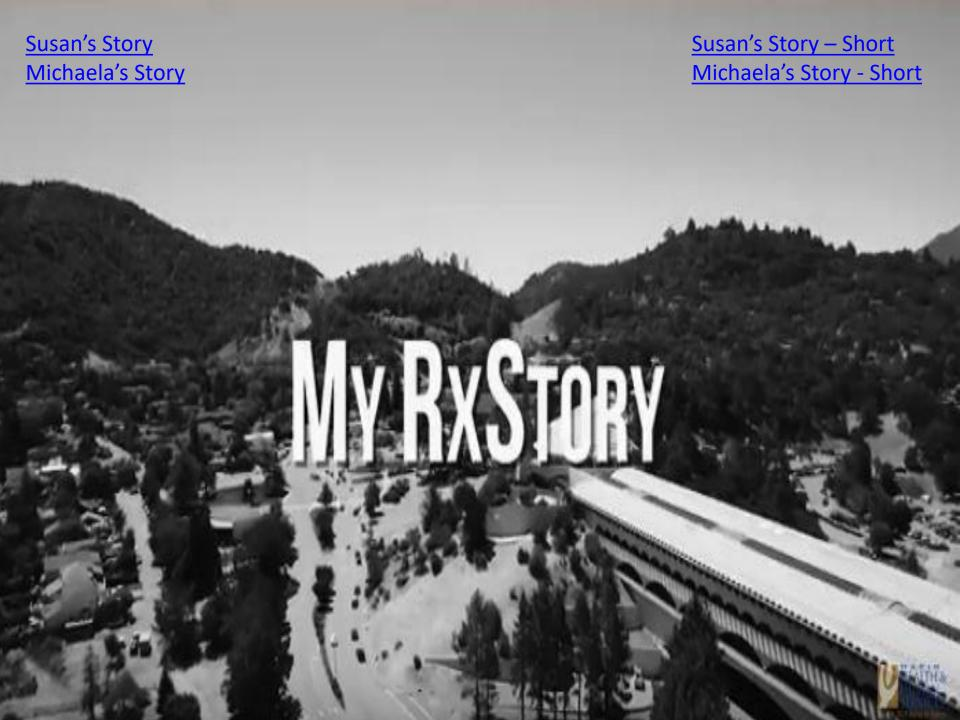
Viewers retain 95% of a message when they watch it in a video compared to 10% when reading it in text.

The average user spends 88% more time on a website with video.

Videos up to 2 minutes long get the most engagement.

45% of people watch more than an hour of Facebook or YouTube videos a week











31 AUGUS

INTERNATIONAL OVERDOSE

Recovery Month

Prevention Works • Treatment is Effective • People Recover

september 2018







Safely dispose of unused and expired medication: Clean it out!

Lock it up Clean it out Drop it off





ENTER TO WIN A Ovestel Natural Turkey * from NUGGET MARKETS!

Nugge

BREAKING NEWS

Thursday's Marin IJ puzzles page

SECS AGO

Sponsored Content

[Watch] One Fallen College Football Player Shares His Story

SPONSORED BY

smartwater.

Marin community members, leaders salute veterans

HR AGO

Prep cross country: Ehrenberg,

Mill Valley residents offer differing views on Miller Avenue Streetscape Plan



With some differences of opinion, Mill Valley residents this week commented on parking, pedestrian and bicycle safety and the ecological effects of the long-planned and historically controversial Miller Avenue Streetscape Project. Resident Grah...

Sponsored Content



MOST POPULAR

Gavin Newsom delivers powerful lesson on dyslexia at San Domenico

DAY WEEK NEWS SPORTS BIZ A&E EMAIL LIFE

Marin Municipal water bills set to soar 27 percent

Marin chilled by cold front in wake of rollicking



OFFICER ANDREW BARCLAY

"There used to be a stigma about taking prescription drugs, and now it's almost the opposite. It's not going out and just drinking anymore, now it's going out and taking Xanax along with drinking.



Lock it up Clean it out Drop it off

Search Facebook

Manual Lebedeff Edit Profile

News Feed Messages Ads Manager 29 Events ■ Saved Jobby McGee Young Imaginations Marin Teen Girl

RxSafe Marin

San Rafael ACT Pages Feed Like Pages

Create Page Create Ad GROUPS Gigantes!!! Vote 1-2-3 to Repl... 10 We Ride Our Bicycles 2 The Posse's Sociall... 3

New Groups Create Group



Are You Ready?
RxSafe Marin 101
Talk Data to Me
Six Degrees of Separation: Media Edition
Storytelling the Epidemic
Stay Connected!







STAY CONNECTED!



www.RxSafeMarin.org RxSafeMarin@gmail.com Facebook.com/RxSafeMarin

Instagram @RxSafeMarin

Twitter @RxSafeMarin

#RxSafeMarin

